Firefox used when logged into the Domain:

1. Open **Firefox**

2. Type **about:config** in the address bar and hit **Enter**.

3. Type **network.automatic** in the top Filter bar

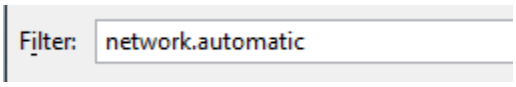

4. Right click **network.automatic-ntlm-auth.trusted-uris** and click **Modify**

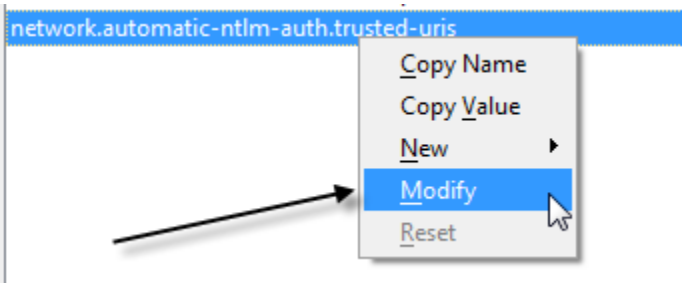

5. Enter the following and click **OK**.

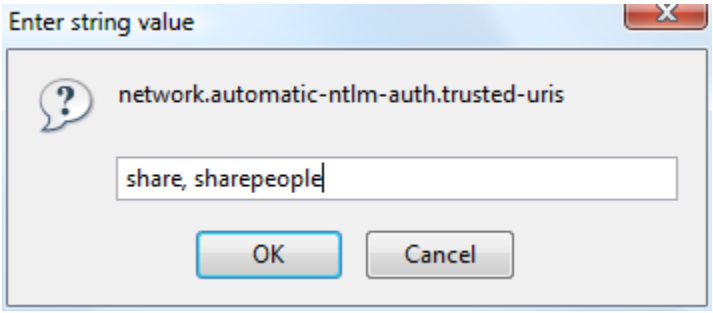

6. **Restart** Firefox

Firefox when not logged into the domain:

1. Open **Firefox**

2. Go to the SharePoint site, https://share.uncw.edu

3. Choose **Accept this certificate permanently**

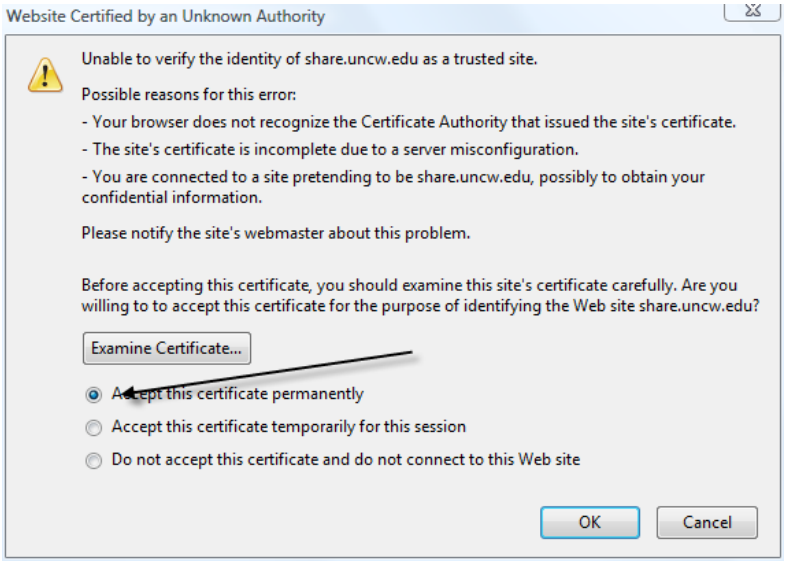

4. At the login prompt, type in your credentials and select “remember this password”.

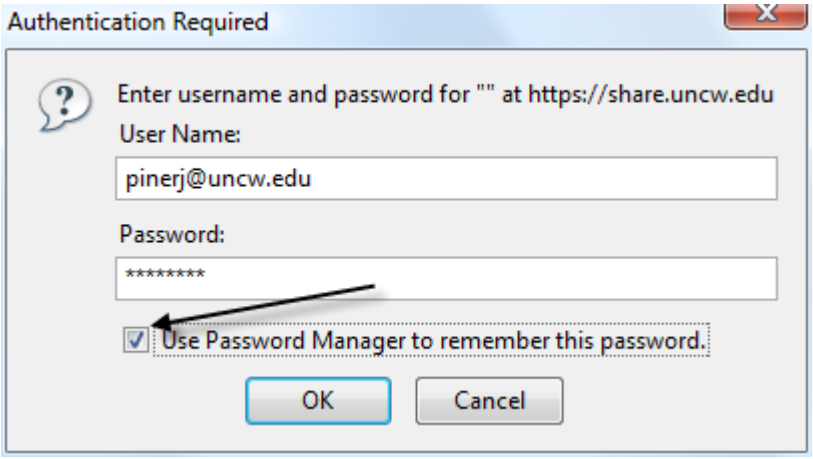

5. Do the same when prompted for the MYSITE page http://sharepeople.uncw.edu

6. That's it!